
Reading – Monday 30th March 2020



Happy Monday Year 2 Families! For the next 3 days we will continue our reading of '*Claude in the City*' before doing some more 'Radical Reading'.

Reading – Monday 30th March 2020



Today, we are learning to:

Summarise

We can summarise main ideas in our own words by:

 recalling the main events or facts in our own words
deciding what details are important and which are irrelevant SUMmarise It Shorter than the text Use your own words Main ideas only Can you summarise the main events so far?

At school, one of these would be worth a HOM.

As we can't give HOMs at home, it will be worth a virtual High 5!



Claude wears a beret.

He is friends with a bobbly, grubby sock called Sir Bobblysock.

Mr and Mrs Shinyshoes left Claude to go to work.

Claude and Sir Bobblysock went to the city!

Everyone was getting very angry with them.

Did you get it?

We are now going to read pages 20 - 33.

By eleven o'clock Claude was feeling a little bit thirsty so he went to a fancy café with Sir Bobblysock.

Claude ordered a large hot chocolate with marshmallows and a straw.

Sir Bobblysock ordered a big, fruity cocktail which looked more like a

plant pot!

Claude's drink was delicious and he drank every drop. Sir Bobblysock wasn't sure where to start...

What might Sir Bobblysock be thinking?

Today, we are learning to:

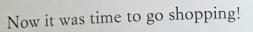
Infer

We are able to read between the lines to make inferences by:

and what I know -using evidence to back up my thinking

-using clues from the text -using what I already know making links between the clues





Claude was amazed that there were so many different sorts of shops.

> There were: *Shoe shops *Loo shops *Chip shops *Chop shops (which were really butcher's shops).

Can you find the word that is a synonym for 'greatly surprised,? 1

23

Before we read on, can you recall the meaning of these mords? curious hurry contraction

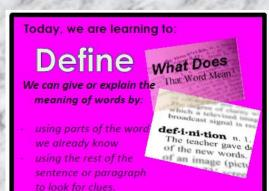
curious

hurry

contraption

to move or act with speed

a mechanical device, sometimes of odd design or construction



strange, unusual

-

Before we read on, can you recall the meaning of these mords? curious hurry contraction

curious

hurry

contraption

to move or act with speed

a mechanical device, sometimes of odd design or construction



using parts of the word we already know using the rest of the sentence or paragraph to look for clues.

which is to which is to be a set of the teacher give de the teacher give de of the new words, of the new words, of an image (pictu

strange, unusual

'Curious' can also mean 'eager to know or learn something'.

And there were even shops selling the most curious contraptions Claude had ever seen. Then Sir Bobblysock discovered the best shop in the world.

25

Parents / Carers

Can you predict which shop Sir Bobblysock has discovered?

Children Are they right? Ever.

Claude hurried inside. And bought a beret in every colour and every pattern.

> What colour and / or pattern would you choose for a *beret*? Turquoise? Polka dots?

tty BOUTIQUE



What colour would you say 'juicy bones' are? Off-white? Light grey? Cream? Beige?

As they were setting off to find some lunch, Claude spotted a very interesting building,

ART

GAL

It had lots of steps, some big pillars at the front and it was exactly the same colour as juicy bones. Juicy bones happened to be Claude's favourite things, after Sir Bobblysock and his beret.

Why do you think juicy bones are one of Claude's favourite things? RECEPTION

So Claude and Sir Bobblysock went inside. A helpful person sitting behind a big desk told them the building was an art gallery.

32

'Here is a guide,' she said helpfully, and handed Claude a guidebook. 'It tells you what is in each room.' Claude said "thank you", left his boxes with her and set off with Sir Bobblysock.

He really liked looking at things and wanted to start straight away.

As you read, remember to *pause* and *summarise* in your mind what you have read.



Summarise

SUMmarise It

Shorter than the text Use your own words

Main ideas only

We can summarise main ideas in our own words by:

recalling the main events or facts in our own words -deciding what details are important and which are irrelevant If you aren't sure what has happened, read it again.

Today, we are learning to:

Summarise

We can summarise main ideas in our own words by:

 recalling the main events or facts in our own words
-deciding what details are important and which are irrelevant SUMmarise It Shorter than the text Use your own words Main ideas only

Imagine you are Claude.



Pretend to phone Mr and Mrs Shinyshoes and tell them about your adventure so far. Remember to focus on the *main events* that have happened?



Diving Deeper: If you wanted to do some more writing...pretend you are a receptionist who picks up the message from the answer phone. Write down what was said. Remember to use the text to help you spell unfamiliar words correctly.

PICK UP THE

